## Honeywell

Honeywell International Inc. 111 S. 34th Street Phoenix, Arizona 85034-2802 U.S.A. CAGE: 99193 Telephone: 800-601-3099 (Toll Free U.S.A./Canada) Telephone: 602-365-3099 (International Direct)

Website: www.myaerospace.com

# **SERVICE BULLETIN**

## ENGINE - COMPRESSOR SECTION - Install Improved Annular Ball (Tower Shaft) Bearing, PN 3033024-2, -4 or -6

### Legal Notice

**NOTICE:** This is a CATEGORY 2, RELIABILITY service bulletin.

### Export Control

These items are controlled by the U.S. government and authorized for export only to the country of ultimate destination for use by the ultimate consignee or end-user(s) herein identified. They may not be resold, transferred, or otherwise disposed of, to any other country or to any person other than the authorized ultimate consignee or end-user(s), either in their original form or after being incorporated into other items, without first obtaining approval from the U.S. government or as otherwise authorized by U.S. law and regulations.

ECCN: 9E991.

### Proprietary Information

### Honeywell - Confidential

COPYRIGHT BY HONEYWELL INTERNATIONAL INC. ("HONEYWELL"). ALL RIGHTS RESERVED. THIS DOCUMENT AND ALL INFORMATION CONTAINED HEREIN ARE THE CONFIDENTIAL AND PROPRIETARY INFORMATION OF HONEYWELL AND CONTAIN HONEYWELL TRADE SECRETS. NEITHER THIS DOCUMENT NOR THE INFORMATION CONTAINED HEREIN MAY, IN WHOLE OR IN PART, BE USED, DUPLICATED, OR DISCLOSED FOR ANY PURPOSE WITHOUT PRIOR WRITTEN PERMISSION OF HONEYWELL.

PLEASE REVIEW THE TERMS OF THIS AGREEMENT CAREFULLY BEFORE USING THIS DOCUMENT, AS BY USING IT, YOU ACKNOWLEDGE THAT YOU HAVE REVIEWED THIS AGREEMENT AND AGREE TO BE BOUND BY ITS TERMS AND CONDITIONS.

18 Apr 2011 Revision 2, 6 Sep 2018



Page 1 of 16

AS907

#### **Honeywell Materials License Agreement**

This document and the information contained herein ("the Materials") are the proprietary data of Honeywell. These Materials are provided for the exclusive use of Honeywell-authorized Service Centers; Honeywell-authorized repair facilities; owners of a Honeywell aerospace product that is the subject of these Materials ("Honeywell Product") that have entered into a written agreement with Honeywell relating to the repair or maintenance of Honeywell Product; and direct recipients of Materials from Honeywell via https://myaerospace.honeywell.com/wps/portal/ that own a Honeywell Product. The terms and conditions of this Honeywell Materials License Agreement ("License Agreement") govern your use of these Materials, except to the extent that any terms and conditions of another applicable agreement with Honeywell regarding the maintenance or repair of a Honeywell Product and that is the subject of the Materials conflict with the terms and conditions of this License Agreement, in which case the terms and conditions of the other agreement will govern. However, this License Agreement will govern in the event of a conflict between these terms and conditions and those of a purchase order or acknowledgement. Your access or use of the Materials represents your acceptance of the terms of this License Agreement.

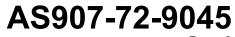
1. License Grant - If you are a party to an applicable written agreement with Honeywell relating to the repair or maintenance of the subject Honeywell Product, subject to your compliance with the terms and conditions of this License Agreement, Honeywell hereby grants you, and you accept, a limited, personal, non transferable, non-exclusive license to use these Materials only in accordance with that agreement.

If you are a direct recipient of these Materials from Honeywell's MyAerospace Technical Publication website and are not a party to an agreement related to the maintenance or repair of the subject Honeywell Product, subject to your compliance with the terms and conditions of this License Agreement, Honeywell hereby grants you, and you accept, a limited, personal, non transferable, non-exclusive license to use a single copy of these Materials to maintain or repair only the subject Honeywell Product installed or intended to be installed on the aircraft you own and/or operate and only at the facility to which these Materials have been shipped ("the Licensed Facility"). Transfer of the Materials to another facility owned by you is permitted only if the original Licensed Facility retains no copies of the Materials, the transferee accepts all of your obligations and liabilities under this License Agreement, and you provide prior written notice to Honeywell with the name and address of the transferee. You agree not to use these Materials for commercial purposes.

2. Restrictions on Use - You may not sell, rent, lease or lend the Materials, except for lending your Materials for the maintenance or repair of the subject Honeywell Product you own to someone solely acting on your behalf. You may not use the Materials to reverse engineer any Honeywell product, hardware or software, and may not decompile or disassemble software provided under this License Agreement, except and only to the extent that such activity is expressly permitted by applicable law notwithstanding this limitation. You may not create derivative works or modify the Materials in any way. You agree that Materials shall only be used for the purpose of the rights granted herein. The Material furnished hereunder may be subject to U.S. export regulations. You will adhere to all U.S. export regulations as published and released from time to time by the U.S. Government. You may not design or manufacture a Honeywell part or detail of a Honeywell part, to create a repair for a Honeywell part, design or manufacture any part that is similar or identical to a Honeywell part, compare a Honeywell part or design, or apply for FAA PMA or other domestic or foreign governmental approval to manufacture or repair a Honeywell part.

3. Rights In Materials - Honeywell retains all rights in these Materials and in any copies thereof that are not expressly granted to you, including all rights in patents, copyrights, trademarks, and trade secrets. The Materials are licensed and not sold under this License Agreement. No license to use any Honeywell trademarks or patents is granted under this License Agreement.

4. Changes - Honeywell reserves the right to change the terms and conditions of this License Agreement at any time, including the right to change or impose charges for continued use of the Materials. Honeywell may add, delete or otherwise modify any portion of the Materials ("Updated Materials") at any time. You agree to stop using outdated Materials upon issuance of any Updated Materials.



AS907

5. Confidentiality - You acknowledge that these Materials contain information that is confidential and proprietary to Honeywell. You agree to take all reasonable efforts to maintain the confidentiality of these Materials.

6. Assignment And Transfer - This License Agreement may be assigned to a service center approved and formally designated as a service center by Honeywell, provided, however, that you retain no copies of the Materials in whole or in part. However, the recipient of any such assignment or transfer must assume all of your obligations and liabilities under this License Agreement. No assignment or transfer shall relieve any party of any obligation that such party then has hereunder. Otherwise, neither this License Agreement nor any rights, licenses or privileges granted under this License Agreement, nor any of its duties or obligations hereunder, nor any interest or proceeds in and to the Materials shall be assignable or transferable (in insolvency proceedings, by merger, by operation of law, by purchase, by change of control or otherwise) by you without Honeywell's written consent.

7. Copies of Materials - Unless you have the express written permission of Honeywell, you may not make or permit making of copies, digital or printed, of the Materials. You agree to return the Materials and any such copies thereof to Honeywell upon the request of Honeywell.

8. Term - This License Agreement is effective until terminated as set forth herein. This License Agreement will terminate immediately, without notice from Honeywell, if you fail to comply with any provision of this License Agreement or will terminate simultaneously with the termination or expiration of your applicable agreement with Honeywell relating to the repair or maintenance of the subject Honeywell Product. Upon termination of this License Agreement, you will return these Materials to Honeywell without retaining any copies, in whole or in part, and will have one of your authorized officers certify that all Materials have been returned with no copies retained.

9. Audit Rights - Honeywell, through its authorized representatives, with no less than thirty (30) calendar days notice from Honeywell, has the right during normal business hours during the term of this License Agreement and for three (3) years thereafter to visit you and have access to the inside and outside of your facility for the purpose of inspecting, observing and evaluating your compliance under this License Agreement.

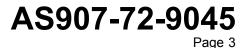
10. Remedies - Honeywell reserves the right to pursue all available remedies and damages resulting from a breach of this License Agreement.

11. Limitation of Liability - Honeywell makes no representations or warranties regarding the use or sufficiency of the Materials. THERE ARE NO OTHER WARRANTIES, WHETHER WRITTEN OR ORAL, EXPRESS, IMPLIED OR STATUTORY, INCLUDING, BUT NOT LIMITED TO (i) WARRANTIES ARISING FROM COURSE OF PERFORMANCE, DEALING, USAGE, OR TRADE, WHICH ARE HEREBY EXPRESSLY DISCLAIMED, OR (ii) WARRANTIES AGAINST INFRINGEMENT OF INTELLECTUAL PROPERTY RIGHTS OF THIRD PARTIES, EVEN IF HONEYWELL HAS BEEN ADVISED OF ANY SUCH INFRINGEMENT. IN NO EVENT WILL HONEYWELL BE LIABLE FOR ANY INCIDENTAL DAMAGES, CONSEQUENTIAL DAMAGES, SPECIAL DAMAGES, INDIRECT DAMAGES, LOSS OF PROFITS, LOSS OF REVENUES, OR LOSS OF USE, EVEN IF INFORMED OF THE POSSIBILITY OF SUCH DAMAGES. TO THE EXTENT PERMITTED BY APPLICABLE LAW, THESE LIMITATIONS AND EXCLUSIONS WILL APPLY REGARDLESS OF WHETHER LIABILITY ARISES FROM BREACH OF CONTRACT, WARRANTY, INDEMNITY, TORT (INCLUDING BUT NOT LIMITED TO NEGLIGENCE), BY OPERATION OF LAW, OR OTHERWISE.

12. Controlling Law - This License Agreement shall be governed and construed in accordance with the laws of the State of New York without regard to the conflict of laws provisions thereof.

13. Severability - In the event any provision of this License Agreement is determined to be illegal, invalid, or unenforceable, the validity and enforceability of the remaining provisions of this License Agreement will not be affected and, in lieu of such illegal, invalid, or unenforceable provision, there will be added as part of this License Agreement one or more provisions as similar in terms as may be legal, valid and enforceable under controlling law.

18 Apr 2011 Revision 2, 6 Sep 2018



AS907

14. Integration and Modification - This License Agreement and all attachments set forth the entire agreement and understanding between the parties on the subject matter of the License Agreement and merges all prior discussions and negotiations among them. This License Agreement may be modified only by a duly-authorized representative of Honeywell.

#### Safety Advisory

WARNING: BEFORE THE MATERIALS CALLED OUT IN THIS PUBLICATION ARE USED, KNOW THE HANDLING, STORAGE AND DISPOSAL PRECAUTIONS RECOMMENDED BY THE MANUFACTURER OR SUPPLIER. FAILURE TO OBEY THE MANUFACTURERS' OR SUPPLIERS' RECOMMENDATIONS CAN RESULT IN PERSONAL INJURY OR DISEASE.

This publication describes physical and chemical processes which can make it necessary to use chemicals, solvents, paints, and other commercially available materials. The user of this publication must get the Material Safety Data Sheets (OSHA Form 174 or equivalent) from the manufacturers or suppliers of the materials to be used. The user must know the manufacturer/supplier data and obey the procedures, recommendations, warnings and cautions set forth for the safe use, handling, storage, and disposal of the materials.

#### Warranty/Liability Advisory

WARNING: HONEYWELL ASSUMES NO RESPONSIBILITY FOR ANY HONEYWELL EQUIPMENT WHICH IS NOT MAINTAINED AND/OR REPAIRED IN ACCORDANCE WITH HONEYWELL'S PUBLISHED INSTRUCTIONS AND/OR HONEYWELL'S FAA/SFAR 36 REPAIR AUTHORIZATION. NEITHER DOES HONEYWELL ASSUME RESPONSIBILITY FOR SPECIAL TOOLS AND TEST EQUIPMENT FABRICATED BY COMPANIES OTHER THAN HONEYWELL.

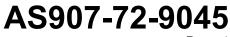
WARNING: INCORRECTLY REPAIRED COMPONENTS CAN AFFECT AIRWORTHINESS OR DECREASE THE LIFE OF THE COMPONENTS. INCORRECTLY FABRICATED SPECIAL TOOLING OR TEST EQUIPMENT CAN RESULT IN DAMAGE TO THE PRODUCT COMPONENTS OR GIVE UNSATISFACTORY RESULTS.

## **Copyright - Notice**

Copyright 2011, 2018 Honeywell International Inc. All rights reserved.

Honeywell is a registered trademark of Honeywell International Inc.

All other marks are owned by their respective companies.



## AS907

### **Transmittal Information**

ATA Number AS907-72-9045 (Publication Number D201102000045)

#### Summary

This revision is a FULL replacement. This revision includes the changes that follow:

- Added annular ball (tower shaft) bearing, PN 3033024-6.
- Changed Table 2 to add engine models AS907-2-1A, AS907-2-1S and AS907-3-1E and bearing note.
- Added Table 3 in Concurrent Requirements.
- Changed Step (1) to add PN 3033024-6 in Paragraph 1.C.
- Changed Description section to add PN 3033024-6 in Paragraph 1.D.
- Added information regarding steel rivet implementation in Paragraph 1.D.
- Updated Table 4 to the current table format and added SPGM 18.
- Added Footnote 1 and 2 to Table 4.
- Added references for engine models AS907-2-1A, AS907-2-1S and AS907-3-1E. to Paragraph 1.K.
- Added -A01 to all Task sections for AS907-1-1A and AS907-2-1G.
- Added engine models AS907-2-1A, AS907-2-1S and AS907-3-1E in Table 5.
- Changed Table 6 to add PN 3033024-6 and added footnote 2.
- Changed Step 3.B thru 3.B.(5) to add PN 3033024-6 and all engine models.
- Changed Step 3.B.(2) thru 3.B.(5) to distinguish between Task sections for AS907-1-1A, AS907-2-1A, AS907-2-1G, AS907-2-1S and AS907-3-1E.
- Added Acronyms and Abbreviations.
- Changed the content and format to agree with Honeywell processes in effect at the time of the release of this revision.

The information that is identified with revision bars is listed in the Revision History section. Revision bars are not used before Paragraph 1.A. The editorial changes and information that was moved or reformatted is not identified with revision bars.

Refer to Paragraph 4.A. for a list of the acronyms and abbreviations used in this service bulletin.

### **Revision History**

This service bulletin has had two revision(s) as shown in Table 1.

Revision Number	Revision Date		
0	18 Apr 2011		
1	19 Jul 2012		
2	6 Sep 2018		

Table 1. Revision History

### Highlights

This section issues Revision 2 to Service Bulletin, ATA Number AS907-72-9045 (Publication Number D201102000045), and contains these changes:

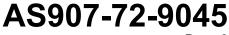
The list of highlights tells the users about the changes that the revision makes. The list has three columns. The "Page" column shows the block of data that the revision changes and the page on which the block begins.



AS907

The block can be a section, subsection, graphic, table, etc. Revision marks give the location of the change in the block. The "Description" column tells the user about the change or changes in each block. A paragraph, table, or figure reference often comes before the description. The "Effectivity" column tells the user about the part number(s) to which the block of information applies. The default value for this column is "All." "All" means that the block applies to all parts.

Page	Description	Effectivity
7	Paragraph 1.A.(2). Changed Table 2 to add engine models AS907-2-1A, AS907-2-1S and AS907-3-1E and bearing note.	All
7	Paragraph 1.B. Added Table 3 to Concurrent Requirements.	All
7	Paragraph 1.C. Changed Step (1) to add PN 3033024-6.	All
7	Paragraph 1.D. Changed Description section to add PN 3033024-6.	All
7	Paragraph 1.D. Added information regarding steel rivet implementation.	All
8	Paragraph 1.E. Updated Table 4 to the current table format and added SPGM 18.	All
8	Paragraph 1.E. Added Footnote 1 and 2 to Table 4.	All
9	Paragraph 1.K. Added references for engine models AS907-2-1A, AS907-2-1S and AS907-3-1E.	All
9	Paragraph 1.K. Added -A01 to all Task sections for AS907-1-1A and AS907-2-1G.	All
9	Paragraph 1.K.(1). Added engine models AS907-2-1A, AS907-2-1S and AS907-3-1E in Table 5.	All
11	Paragraph 2.C.(1). Changed Table 6 to add PN 3033024-6 and added footnote 2.	All
13	Paragraph 3.B. Changed Step 3.B thru 3.B.(5) to add PN 3033024-6 and all engine models.	All
13	Paragraph 3.B. Changed Step 3.B.(2) thru 3.B.(5) to distinguish between Task sections for AS907-1-1A, AS907-2-1A, AS907-2-1G, AS907-2-1S and AS907-3-1E.	All
14	Paragraph 4.A. Added Acronyms and Abbreviations.	All



AS907

### 1. <u>Planning Information</u>

### A. Effectivity

- (1) This is a CATEGORY 2, RELIABILITY service bulletin.
- (2) This service bulletin is applicable to the turbofan aircraft engines shown in Table 2.

PN	Model Number	Applicable to Serial Numbers	Application
3030001-4	AS907-1-1A	ALL	Bombardier BD-100-1A10, Challenger 300
70040702-1	AS907-2-1A	Prior to 136556 <sup>1</sup>	Bombardier BD-100-1A10, Challenger 350
3033002-1 3033002-2	AS907-2-1G	Prior to 130389 <sup>1</sup>	Gulfstream G280
70041011-1	AS907-2-1S	Prior to 144121 <sup>1</sup>	Textron Aviation Model 700 Cessna Citation Longitude
70040119-1	AS907-3-1E	Prior to 131309 <sup>1</sup>	EMB-545 (Embraer Legacy 450) EMB-545 (Embraer Legacy 500)

### Table 2. Applicable Engine(s)

NOTE:

1. Engine SN indicates when the PN 3033024-4 bearings with stainless steel rivets were introduced into new engine production beginning with bearing SN 17-16225-20524.

## B. Concurrent Requirements

(1) Incorporation of the service bulletin(s) listed in Table 3 is recommended at the time this service bulletin is accomplished.

### Table 3. Recommended Service Bulletin(s)

Service Bulletin Number	Service Bulletin Title
AS907-72-9080	ENGINE - TURBINE SECTION - Install Improved No. 4 Roller Bearing, PN 3035647-7, on AS907 Model Engines

### C. Reason

(1) Honeywell has developed annular ball (tower shaft) bearings, PN 3033024-2, -4 and -6 which provide enhanced bearing life.

## D. Description

- (1) Annular ball (tower shaft) bearings PN 3033024-2, -4 and -6 utilize stainless steel rivets to secure the two bronze cage halves. Use of stainless steel rivets contributes to enhanced bearing life as the stainless steel rivets provide a 60X increase in fatigue strength.
  - PN 3033024-2: Stainless steel rivets are used to secure the two cage halves

18 Apr 2011 Revision 2, 6 Sep 2018

# AS907-72-9045

Publication Number D201102000045 © Honeywell International Inc. Do not copy without express permission of Honeywell. Page 7

#### AS907

- PN 3033024-4: Beginning with bearing SN 17-16225-20524, stainless steel rivets were incorporated to secure the two cage halves. Fielded engines which had a tower shaft bearing replacement after November 1, 2017, received 3033024-4 bearings which utilized stainless steel rivets.
- PN 3033024-6: The -6 is a reidentification of the aforementioned -4 bearing with stainless steel rivets.
- (2) Annular ball (tower shaft) bearing, PN 3033024-2, -4 (SN 17-162255-20524 and subsequent) or -6 should be installed when the tower shaft upper bevel gear housing assembly is removed from the engine.

#### E. Compliance

- (1) Compliance addresses a substantial improvement to reliability, or non-conforming hardware.
- (2) The warranty/program data is listed in Table 4.
  - <u>NOTE</u>: The procedures outlined in this service bulletin may be accomplished at the Minor Maintenance level or greater.

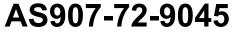
Warranty/Program	Yes <sup>1 :</sup>	<sup>2</sup> No
In Warranty		
OEM Warranty (Standard new engine warranty)	x	
Spare Part Warranty (Standard new spare part warranty)		Х
Special Program Number (SPGM) 18 (Programs in which special pricing and/or special conditions may apply)	X	
Special Pricing Notice (SPN) Number (Reduction from catalog list pricing, i.e., "P" condition pricing may apply)		Х
Out of Warranty		
Special Program Number (SPGM) 18 (Programs in which special pricing and/or special conditions may apply)	X	
Warranty/Program	Yes <sup>1 :</sup>	<sup>2</sup> No
Special Pricing Notice (SPN) Number (Reduction from catalog list pricing, i.e., "P" condition pricing may apply)		Х
MSP	X	

### Table 4. Warranty/Program Data

#### NOTES:

- 1. The costs of compliance with this service bulletin may be covered by Warranty, MSP, or other Programs marked with an "X" in the "Yes" column, subject to the terms and conditions of the applicable Warranty, MSP, or other Program contracts. This service bulletin in no way alters, modifies, or extends the terms of any Warranty, MSP, or other Programs contract. For clarification or questions, contact Honeywell Warranty Department at 800-601-3099, International and select Option No. 2.
- 2. Send claims through the Honeywell MyAerospace web portal (www.myaerospace.com). Select the Maintenance Plans tab and use the Claims-Maintenance Programs sub-option.

18 Apr 2011 Revision 2, 6 Sep 2018



Page 8

### AS907

(3) Honeywell recommends that this service bulletin be accomplished at first access to the affected parts. Access is defined as when the tower shaft upper bevel gear housing assembly is removed from the engine.

## F. Approval

(1) The accomplishment instructions are FAA approved.

## G. Manpower

(1) An additional 2.0 man-hour(s) is/are required to accomplish this change after the tower shaft upper bevel gear housing assembly is removed from the engine.

## H. Weight and Balance

(1) No change.

## I. Electrical Load Data

(1) Not changed.

## J. Software Accomplishment Summary

(1) Not applicable.

## K. References

(1) The sources of information used in the preparation of this service bulletin include Honeywell engineering documentation and the documents listed in Table 5.

Table 5. Sou	irces of	Information
--------------	----------	-------------

Part/Model Number	Heavy Maintenance Manual <sup>1</sup>	Light Maintenance Manual <sup>1</sup>	Illustrated Parts Catalog <sup>1</sup>
AS907-1-1A	72-05-13	72-05-12	72-05-11
AS907-2-1A	72-05-23	72-05-22	72-05-21
AS907-2-1G	72-05-17	72-05-16	72-05-15
AS907-2-1S	72-05-26	72-05-25	72-05-24
AS907-3-1E	72-05-20	72-05-19	72-05-18

NOTE:

- 1. Affected Chapter/Section/Subject 72-30-01.
  - (2) (AS907-1-1A) Refer to the following tasks in engine light maintenance manual (LMM) 72-05-12:
    - Task 72-30-01-020-801-A01, Removal
    - Task 72-30-01-030-801-A01, Disassembly
    - Task 72-30-01-430-801-A01, Assembly
    - Task 72-30-01-420-801-A01, Installation.
  - (3) (AS907-2-1A) Refer to the following tasks in engine LMM 72-05-22:
    - Task 72-30-01-020-801-A01, Removal
    - Task 72-30-01-030-801-A01, Disassembly

18 Apr 2011 Revision 2, 6 Sep 2018

## AS907-72-9045 Page 9

Publication Number D201102000045

© Honeywell International Inc. Do not copy without express permission of Honeywell.

## AS907

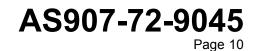
- Task 72-30-01-430-801-A01, Assembly
- Task 72-30-01-420-801-A01, Installation.
- (4) (AS907-2-1G) Refer to the following tasks in engine LMM 72-05-16:
  - Task 72-30-01-020-801-A01, Removal
  - Task 72-30-01-030-801-A01, Disassembly
  - Task 72-30-01-430-801-A01, Assembly
  - Task 72-30-01-420-801-A01, Installation.
- (5) (AS907-2-1S) Refer to the following tasks in engine LMM 72-05-25:
  - Task 72-30-01-020-801-A01, Removal
  - Task 72-30-01-030-801-A01, Disassembly
  - Task 72-30-01-430-801-A01, Assembly
  - Task 72-30-01-420-801-A01, Installation.
- (6) (AS907-3-1E) Refer to the following tasks in engine LMM 72-05-19:
  - Task 72-30-01-99C-801-A01, Removal
  - Task 72-30-01-99C-803-A01, Disassembly
  - Task 72-30-01-99C-806-A01, Assembly
  - Task 72-30-01-99C-802-A01, Installation.

### L. Other Publications Affected

(1) Same as those listed under Paragraph 1.K.(1).

### M. Interchangeability or Intermixability of Parts

(1) Not applicable.



AS907

### 2. <u>Material Information</u>

### A. Material - Price and Availability

- Information regarding price and availability of parts may be obtained from Honeywell, Global Customer Care Center, Telephone: 800-601-3099 (Toll Free U.S.A./Canada), 602-365-3099 (International Direct), 00-800-601-30999 (EMEA Toll Free), 420-234-625-500 (EMEA Direct).
- (2) Refer to Paragraph 2.C. for information regarding price of parts required to accomplish this service bulletin.

### B. Industry Support Information

(1) Not applicable.

### C. Material Necessary for Each Engine

- (1) The parts required to accomplish the instructions outlined in this service bulletin are shown in Table 6. Refer to Table 7 for the Instructions/Disposition Codes.
  - <u>NOTE</u>: Applicable illustrated parts catalogs and spare parts bulletins, dated later than the original issue date of this service bulletin, may introduce different parts for installation. Refer to these documents before ordering parts.
  - <u>NOTE</u>: Expendable parts, discarded in gaining access to the affected area of the equipment, are not included.
  - <u>NOTE</u>: The inclusion of vendor names/addresses and part numbers in the following parts listing shall not be construed as an authorization of the vendor, pursuant to FAA regulations, to ship directly to the user. Neither shall it be construed as a certification by Honeywell that parts shipped by vendors directly to users will conform to the type design or that such parts are airworthy or safe for installation.

New PN	Keyword/ Nomenclature	Old PN	Qty	Unit Price <sup>1</sup>	Instructions/ Disposition Codes
3033024-2, 3033024-4 <sup>2</sup> or 3033024-6	Annular ball (tower shaft) bearing	3033024-3, 3033024-4 prior to bearing SN 17-162255-20524	1		K, S

### Table 6. Operator-Purchased Material

NOTES:

1. Refer to Paragraph 2.A. for information regarding price and availability of parts.

2. PN 3033024-4 beginning with bearing SN 17-162255-20524.

Table 7.	Instructions/Disposition	Codes
----------	--------------------------	-------

Code	Description
Disposition Code K	Old and new parts are interchangeable.
Disposition Code S	Send the old part to Honeywell International Inc., Material Receiving, 1944 E. Sky Harbor Circle, Phoenix, AZ 85034-3440.

18 Apr 2011 Revision 2, 6 Sep 2018

# AS907-72-9045

Page 11

AS907

### D. Material Necessary for Each Spare

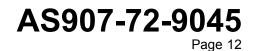
(1) The same as given in Paragraph 2.C.

### E. Reidentified Parts

(1) Not applicable.

## F. Tooling - Price and Availability

(1) No special tooling is required except that already listed in publications referenced in Paragraph 1.K.(1).



18 Apr 2011 Revision 2, 6 Sep 2018

AS907

#### 3. Accomplishment Instructions

#### A. General Information

<u>NOTE</u>: Publications listed in Paragraph 1.K.(1) provide applicable disassembly, cleaning, inspection, reassembly, and testing instructions and shall be referred to during the accomplishment of the following instructions.

#### B. Install Improved Annular Ball (Tower Shaft) Bearing, PN 3033024-2, -4 or -6

NOTE: PN 3033024-4 beginning with bearing SN 17-162255-20524.

- (1) Annular ball (tower shaft) bearing, PN 3033024-2, -4 (serial number 17-162255-20524 and subsequent) or -6 should be installed when the tower shaft upper bevel gear housing assembly is removed from the engine.
- (2) Remove the tower shaft upper bevel gear housing assembly.
  - For AS907-1-1A, AS907-2-1A, AS907-2-1G, and AS907-2-1S, refer to the applicable engine LMM, Task 72-30-01-020-801-A01, Removal.
  - For AS907-3-1E, refer to the applicable engine LMM, Task 72-30-01-99C-801-A01, Removal.
- (3) Disassemble the tower shaft upper bevel gear housing assembly.
  - For AS907-1-1A, AS907-2-1A, AS907-2-1G, and AS907-2-1S, refer to the applicable engine LMM, Task 72-30-01-030-801-A01, Disassembly.
  - For AS907-3-1E, refer to the applicable engine LMM, Task 72-30-01-99C-803-A01, Disassembly.
- (4) Using annular ball (tower shaft) bearing PN 3033024-2, -4 or -6, reassemble the tower shaft upper bevel gear housing assembly.
  - For AS907-1-1A, AS907-2-1A, AS907-2-1G, and AS907-2-1S, refer to the applicable engine LMM, Task 72-30-01-430-801-A01, Assembly.
  - For AS907-3-1E, refer to the applicable engine LMM, Task 72-30-01-99C-806-A01, Assembly.
- (5) Install the tower shaft upper bevel gear housing assembly.
  - For AS907-1-1A, AS907-2-1A, AS907-2-1G, and AS907-2-1S, refer to the applicable engine LMM, Task 72-30-01-420-801-A01, Installation.
  - For AS907-3-1E, refer to the applicable engine LMM, Task 72-30-01-99C-802-A01, Installation.
- (6) Upon completion of engine reassembly, check and ensure proper engine operation in accordance with the engine test instructions.
- (7) Make an entry in the engine log book noting date of compliance, engine operating time, part number(s) and serial number(s) of installed component(s) (as applicable), and compliance with this service bulletin (and service bulletin revision number, if applicable).
- (8) Reidentification of equipment is not required.
- (9) Complete the Certificate of Compliance form in Paragraph 4.B. and send it to Honeywell.

18 Apr 2011 Revision 2, 6 Sep 2018

## AS907-72-9045 Page 13

AS907

### 4. <u>Appendix</u>

#### A. Appendix A, Acronyms and Abbreviations

(1) Refer to Table 8 for a list of the acronyms and abbreviations used in this service bulletin.

Term	Full Term
ATA	Air Transport Association
CAGE	commercial and government entity
ECCN	Export Control Classification Number
FAA	Federal Aviation Administration
LMM	light maintenance manual
No.	number
OSHA	Occupational Safety and Health Administration
РМА	Parts Manufacturer Approval
PN	part number
Qty	quantity
SFAR	Special Federal Aviation Regulation
SN	serial number

### Table 8. List of Acronyms and Abbreviations



AS907

#### B. Appendix B, Certificate of Compliance

To: Operator or Service Center Performing Modification

Upon modification of equipment, please fill in the information requested below, then mail or fax the completed Certificate of Compliance (refer to Figure 1) to:

Honeywell International Inc. 111 S 34th Street, Mail Stop 503-320 Phoenix, AZ 85034-2802 Fax: 602-231-3014

#### **Owner/Operator**

Aircraft Model

Aircraft Serial Number

I certify that the following engine/equipment has been modified in accordance with the listed service bulletins.

			ENGINE/E	QUIPMENT			
NUMBER 1	NUMBER 1 NUMBER 2		NUMBER 3		NUMBER 4		
PART NUME	BER	PART NUMBER PART NUMBER		PART NUMBER			
MODEL NUM	/IBER	MODEL NUMBER		MODEL NUMBER		MODEL NUMBER	
SERIAL NUMBER		SERIAL NUMBER		SERIAL NUMBER		SERIAL NUN	/BER
TSN/TSO	TSN/TSO		TSN/TSO		TSN/TSO		
CYCLES		CYCLES		CYCLES		CYCLES	
SERVICE BULLETIN NUMBER	REV. NUMBER	SERVICE BULLETIN NUMBER	REV. NUMBER	SERVICE BULLETIN NUMBER	REV. NUMBER	SERVICE BULLETIN NUMBER	REV. NUMBER
NUMBER 1		NUMBER 2		NUMBER 3		NUMBER 4	<u>_</u>
Signature	I	1	1	1	Date	1	<sup>5</sup> 555
Repair Facili	ty						č

Figure 1. (Sheet 1 of 1) Certificate of Compliance



AS907

FAX TO U.S.A. 602-231-3014



18 Apr 2011 Revision 2, 6 Sep 2018